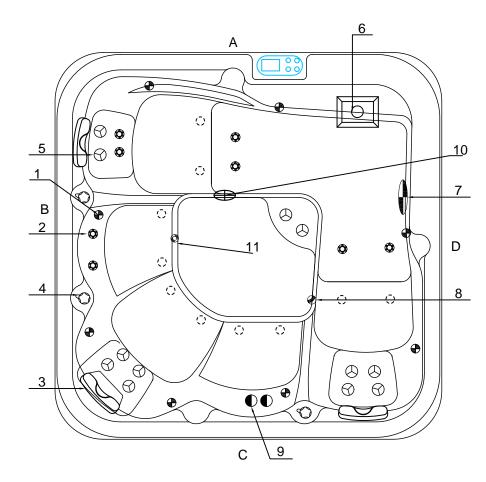
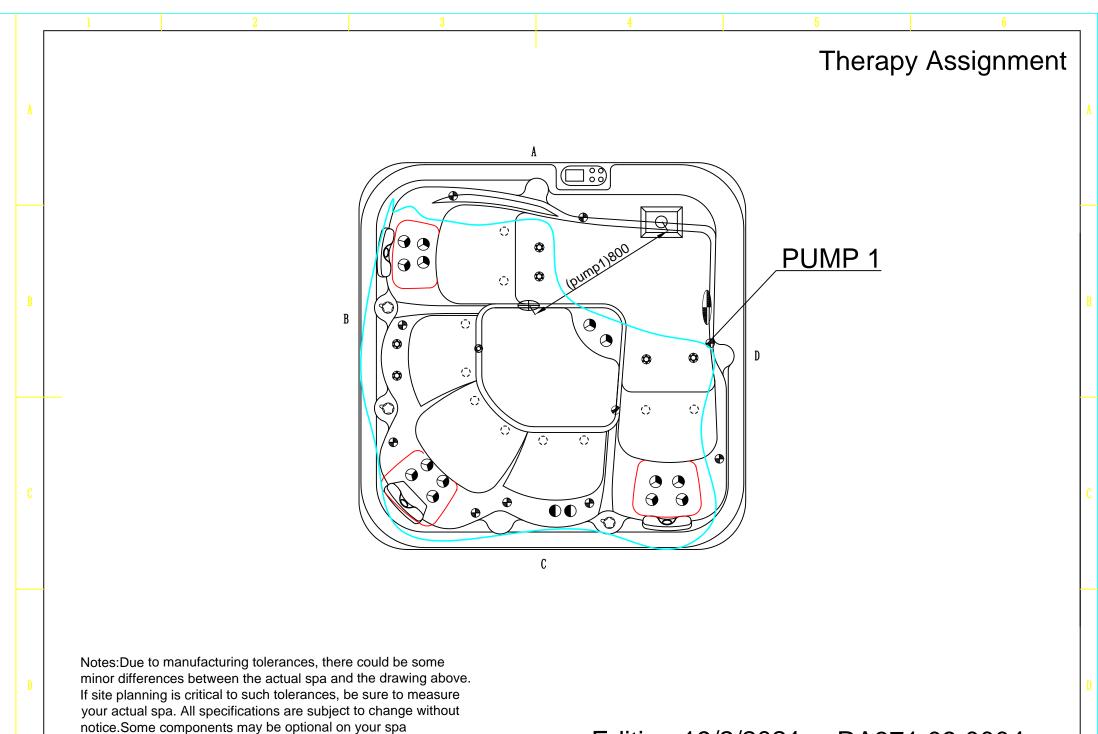
Fitting

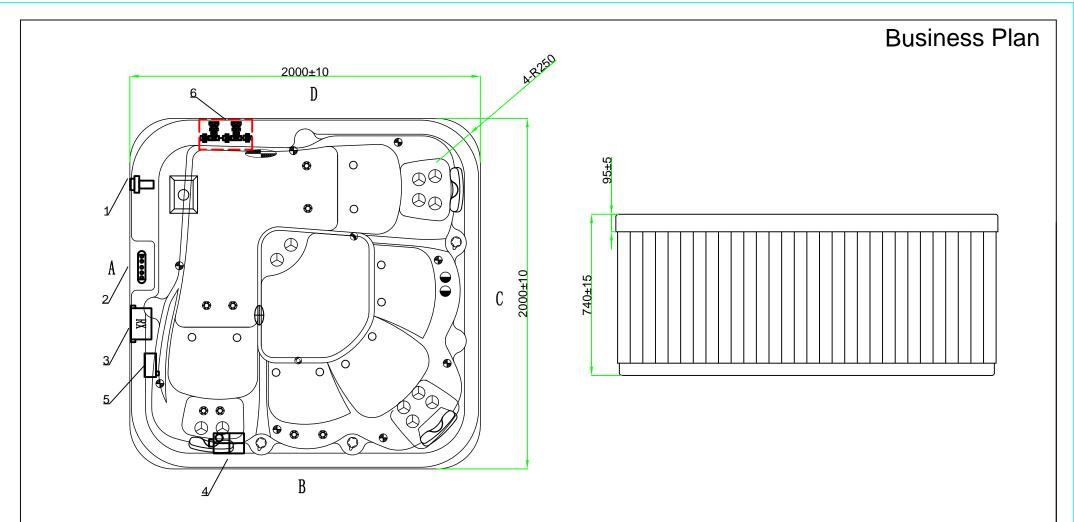


Notes:Due to manufacturing tolerances, there could be						
some minor differences between the actual spa and						
the drawing above. If site planning is critical to such						
tolerances, be sure to measure your actual spa. All						
specifications are subject to change without						
notice.Some components may be optional on your spa						

	11 Ø Ozone Nozzle(Standard Grey)			1	pcs	
	10 2 inch Suction (Full Set) - Plastic Face			1	pcs	
	9		3 inch Jet Internal-Single Pulse			pcs
	8	Ø	Plastic Low Drain - 3/4 in	nch Slip	1	pcs
	7 <b>5</b> inch Light Housing Without Holder			/ithout Holder	1	pcs
	6	Image: Single Cylinder Skimmer		1	pcs	
	5	$\odot$	3 inch Jet Internal-Directinal		12	pcs
	4	Ø	1 inch Air Check Valve Assembly		3	pcs
	3	B	EVA Headrest-Butterfly		3	pcs
	2 🗘 2 inch Jet Internal-Directional		ctional	8	pcs	
1		•	MINI-LED Light Cover		8	pcs
Ν	NO. Icon Description		Qty	Unit		
	Edition:19/2/2021 RA371.01.00			5		
5		6				



Edition:19/2/2021 RA371.03.0004



Notes:Due to manufacturing tolerances, there could be some minor differences between the actual spa and the drawing above. If site planning is critical to such tolerances, be sure to measure your actual spa. All specifications are subject to change without notice.Some components may be optional on your spa

6		Heat Pump Ready Unit (Option)	1	рс	
5	1	CD Ozone Generator	1	рс	
4	Ð	Double Speed Pump	1	рс	
3		Control Box	1	рс	
2		Control Panel	1	рс	
1	₽	Drain Valve	1	рс	
NO.		Description	Qty	Unit	
Edition:20/2/2021		20/2/2021 RA371.07.	RA371.07.0001		